

# Create an issue with a custom summary

On this page

[Configuration](#) | [Related use cases](#)

## Use case

In this use case, we will create an issue after executing a transition. The summary of this newly created issue will be set from the transition screen.



## Configuration

1

Add a **screen** where you can change the summary of the current issue to the transition of your choice.

2

Add a **Create issue** post function to the **workflow transition** you where you added the screen.

3

Issues to be created

1

### Mode

Choose **Single issue**

2

### Issue type

Choose **Selected issue type** **Task**

### Summary

Enter the following expression with parsing mode set to **Basic text**

`%{issue.summary}`

1

Add a [Update or copy field values](#) post function to the **same transition as the Create issue post function**.

This post function must be added after the Jira post function *Creates issue originally*, that is, in the second position.

2

### Target issue

Choose **Current issue**

3

### Field

Choose **Summary**

4

### Value

In the **popup**, choose the value **Set field value manually (parser expression)**

5

### Expression

Set the expression editor to **Advanced mode** and use the following expression:

```
previousValue(%{issue.summary})
```

6












### User

Choose **Current user**



## Related use cases

Use case	JWT feature	Workflow function	Parser functions	Label
<a href="#">Clone epic, tasks and sub-tasks</a>		<a href="#">Create issue</a>	<a href="#">toString()</a> <a href="#">toStringList()</a> <a href="#">issueKeysToIssueList()</a> <a href="#">replaceFirst()</a> <a href="#">first()</a> <a href="#">fieldValue()</a> <a href="#">textOnStringList()</a> <a href="#">findModify()</a> <a href="#">subtasks()</a> <a href="#">issuesUnderEpic()</a>	
<a href="#">Create an issue in the current project</a>		<a href="#">Create issue</a>		<b>STAFF PICK</b>
<a href="#">Create an issue with a custom summary</a>		<a href="#">Create issue</a>	<a href="#">previousValue()</a>	

Create a sub-task for each component		Create issue	toStringList()	
Create a sub-task for every recurring deadline within a task		Create issue	addMonths() getMatchingValue() dateToString()	
Create a sub-task for every sub-task closed		Create issue	findReplaceFirst() first() findPattern() toString() sum() toNumber()	
Create a sub-task for every user in a field and assign them		Create issue	getMatchingValue() toStringList()	
Create child issue within Advanced Roadmaps hierarchy		Create issue		
Create issues randomly		Create issue	modulus() round() random()	
Create issue under epic		Create issue	toString() epic()	
Create several issues combining fields		Create issue	nthElement() toStringList() modulus() count() ceil()	
Create several sub-tasks depending on the component		Create issue		
Create sub-tasks depending on selected values in custom field		Create issue	toStringList()	STAFF PICK
Create three issues with individual summaries		Create issue	getMatchingValue()	

If you still have questions, feel free to refer to our [support team](#).