

Add a hyperlink to an issue in an email

On this page

[Configuration](#) | [Related use cases](#)

Use case

In the following use case we show an approach to add a link to a text in the body of an email generated from the [Send email](#) post function.



Configuration

1

Add the [Send email](#) post function to the transition of your choice.

2

Email content

1

Subject

Enter a plain text and optionally use [Field codes](#) for the subject of your email.

2

Email format

Choose **HTML**

3

Body

Enter the following expression.








```
<a href="%{system.baseUrl}/browse/%{issue.key}">%{issue.key}</a>
```

The previous expression can be modified to add a hyperlink to the current issue to any text. Simply replace the text between the tags with the text of your choice as in the expression below and it will be displayed appropriately in the email.

```
<a href="%{system.baseUrl}/browse/%{issue.key}">Custom text</a>
```



Related use cases

Use case	JWT feature	Workflow function	Parser functions	Label
Add a hyperlink to an issue in an email		Send email		
Add a table with the elements of a text to an email		Send email	toString() textOnStringList() toStringList()	
Copy formatted description of issue into email		Send email	wikiToHTML()	
Inline images in a generated email		Send email	replaceAll()	
Obtain a value from an Elements Connect custom field		Send email	findPattern() toString()	
Send email after transitioning to specific status		Send email		
Send email with the URL of the attachments included in the description		Send email	replaceAll() toString() attachmentUrls() findPattern()	

If you still have questions, feel free to refer to our [support](#) team.